DRAFT, FINAL

UTAH DIVISION OF WATER QUALITY CLASS III AREA PERMIT

UNDERGROUND INJECTION CONTROL (UIC) PROGRAM

UIC Permit Number: UTU-19-AP-1C3C2E8

Cane Creek Mine Grand County, Utah

Permit Issued to:

Intrepid Potash - Moab, L.L.C.

Draft Dated March 10, 2015



Table of Contents

PART I. AUTHORIZATION TO CONSTRUCT AND INJECT	1
PART II. GENERAL PERMIT CONDITIONS	4
A. EFFECT OF PERMIT	4
B. SEVERABILITY	4
C. CONFIDENTIALITY	4
D. CONDITIONS APPLICABLE TO ALL UIC PERMITS (40CFR144.51)	5
1. Duty to Comply (40CFR144.51(a))	5
2. Duty to Reapply (40CFR144.51(b))	5
3. Need to Halt or Reduce Activity Not a Defense (40CFR144.51(c))	5
4. Duty to Mitigate (40CFR144.51(d))	5
5. Proper Operation and Maintenance (40CFR144.51(e))	5
6. Permit Actions	6
7. Property Rights (40CFR144.51(g))	9
8. Duty to Provide Information (40CFR144.51(h))	10
9. Inspection and Entry (40CFR144.51(i))	10
10. Monitoring and Records (40CFR144.51(j))	10
11. Signatory Requirements (40CFR144.51(k))	11
12. Reporting Requirements (40CFR144.51(l))	
13. Requirements Prior to Commencing Injection (40CFR144.51(m))	14
14. Notification Prior to Conversion or Abandonment. (40CFR144.51(n))	14
15. Plugging and Abandonment Requirements. (40CFR144.51(o))	14
16. Plugging and Abandonment Report. (40CFR144.51(p))	15
17. Duty to Establish and Maintain Mechanical Integrity. (40CFR144.51(q))	15
PART III. SPECIFIC PERMIT CONDITIONS	16
A. DURATION OF PERMIT	16
B. COMPLIANCE SCHEDULE	16
1. Construction Plan	16
2. Operating Plan	16
3. Monitoring, Recording and Reporting Plan	16
4. Plugging and Abandonment Plan	17

	5. Installation of Continuous Monitoring System	. 17
C	CORRECTIVE ACTION	. 17
D	. CONSTRUCTION REQUIREMENTS	. 18
	1. Class III Injection Well Construction Standards	. 18
	2. Construction Plan	. 18
	3. Changes to the Construction Plan	. 18
	4. Casing and Cement	. 18
	5. Tubing / Packer	. 19
	6. Logging and Testing	. 19
	7. Injection Zone Characterization	. 20
	8. Well Stimulation Program	. 20
	9. Monitoring Wells	. 20
	10. Additional Construction Requirements	. 20
E.	REQUIREMENTS PRIOR TO SOLUTION MINING	. 21
	1. Well Completion Report	. 21
	2. Director's Approval to Commence Solution Mining	. 22
F.	OPERATING REQUIREMENTS	. 22
	1. Class III Injection Well Operation Standards	
	2. Operating Plan	. 22
	3. Maximum Allowable Surface Injection Pressure (MASIP)	. 22
	4. Borehole – Casing Annulus Injection Prohibited	. 22
	5. Additional Operating Requirements	. 22
G	. MONITORING AND RECORDING REQUIREMENTS	. 23
	1. Class III Injection Well Monitoring and Recording Standards	. 23
	2. Utah UIC Quality Assurance Project Plan (QAPP)	. 23
	3. Monitoring, Recording and Reporting Plan	. 23
	4. Monitoring Equipment and Methods	. 23
	5. Injectate Characterization	. 23
	6. Injection Pressure, Injection Rate, and Injection Volume	. 24
	7. Mechanical Integrity Test (MIT)	. 24
	8. Injection Zone Fluid Level	. 24
	9. Manifold Monitoring	. 24
	10. Additional Monitoring and Recording Requirements	. 25
Н	REPORTING REQUIREMENTS	. 25

1. Quarterly Monitoring Reports	25
2. Endangering Noncompliance Reporting	25
3. Planned Changes	26
4. Anticipated Noncompliance	26
5. Permit Transfers	26
6. Compliance Schedule Reporting	26
7. Mechanical Integrity Reporting	27
8. Plugging and Abandonment ("As-Plugged") Report	27
9. Additional Reporting Requirements	27
I. MECHANICAL INTEGRITY	28
1. Class III Injection Well Mechanical Integrity Standards	28
2. Mechanical Integrity Testing (MIT) Methods	28
3. Mechanical Integrity Demonstration Plan	29
4. Mechanical Integrity Demonstration Frequency	30
5. Prohibition Without Demonstration	30
6. Loss of Mechanical Integrity	30
7. Mechanical Integrity Demonstration Requests	30
8. Mechanical Integrity Demonstration Inspections	31
9. Additional MIT Requirements	31
J. PLUGGING AND ABANDONMENT REQUIREMENTS	31
1. Requirement for Plugging and Abandonment Plan	31
2. Notice of Plugging and Abandonment	31
3. Emergency Well Conversion or Plugging and Abandonment	32
4. Plugging and Abandonment	32
5. Inactive or Temporarily Plugged Wells	33
K. FINANCIAL RESPONSIBILITY	33
1. Demonstration of Financial Responsibility	33
2. Renewal of Financial Responsibility	34
3. Insolvency Financial Responsibility	34
L. ADDITIONAL CONDITIONS	34
M. ATTACHMENTS	34

Attachment A -	General Location Map of the Cane Creek Mine, Grand County.
Attachment B -	Map of the UIC Area of Review including the Class III Solution Mining Injection Wells and the Project Area
Attachment C -	Corrective Action Plan for Artificial Penetrations into Injection Zone within Area of Review
Attachment D -	Injection Well Construction Plan with Injection Well Construction Details
Attachment E -	Injection Well Operating Plan and Procedures
Attachment F -	Monitoring, Recording, and Reporting Plan
Attachment G -	Contingency Plan for Well Shut-ins or Well Failures
Attachment H -	Plugging and Abandonment Plan
Attachment I -	Financial Responsibility

PART I. AUTHORIZATION TO CONSTRUCT AND INJECT

Pursuant to the Utah Underground Injection Control (UIC) Program Regulations codified in the Utah Administrative Code (UAC) R317-7,

> Intrepid Potash - Moab, LLC (Hereafter referred to as Intrepid) P.O. Box 1208 Moab, Utah 84532

is hereby authorized to construct and operate Class III solution mining injection wells in south central Grand County, Utah to extract potash from the Pennsylvanian Paradox Formation. A general location map is included as Attachment A.

The legal description of the area to be included in the UIC area permit follows:

Township 26 South, Range 20 East, SLB&M

Section 22: All

Section 23: All

Section 24: W/2, W/2 of the E/2, SE/4 of the SE/4

Section 25: Lots 1, 2, N/2, SW/4, NW/4 of the SE/4

Section 26: All

Section 27: All

Section 34: All

Section 35: All

Section 36: Lots 2, 3, 4, SW/4 of the NE/4, W/2, SE/4

Township 26 South, Range 21 East, SLB&M

Section 30: Lots 2, 3, 6

Section 31: Lots 2, 5, 6

Township 27 South, Range 20 East, SLB&M

Section 1: All

Section 2: All

Township 27 South, Range 21 East, SLB&M

Section 6: Lots 3, 4, 5, 6, 9, 10, 11, 12

Section 7: Lot 2

Containing 7299.9 acres, more or less

Grand and San Juan Counties, Utah

A map showing the area of review including the existing and proposed Class III solution mining wells and the project area is included as Attachment B.

Whereas Underground Sources of Drinking Water (USDW) had not been identified in the area of the facility at the time this permit became effective, the conditions in this permit are designed to ensure protection of the Colorado River and any USDWs that may be identified in the future.

Injection is explicitly limited to the base of the Clastic 2 where it contacts the Salt 3 zone of the Paradox Formation and below, down to and including the Sylvite 9 salt zone, upon the express conditions that the permittee meets the conditions set forth herein. Injection into new wells shall not commence until the operator has fulfilled all applicable conditions of this permit and has received written authorization from the Director of the Division of Water Quality (hereafter referred to as 'the Director') to inject.

It is typical of salt solution mining operations to use production wells and injection wells interchangeably for at least some period of time. Therefore, this permit will cover both production wells and injection wells.

All references to UAC R315-2-3, UAC R317-7, and to Title 40 of the Code of Federal Regulations (40 CFR) are to all regulations that are in effect on the date this permit becomes effective. The following are incorporated as enforceable attachments to this permit:

- Attachment A General Location Map of the Cane Creek Mine, Grand County.
- Attachment B Map of the UIC Area of Review including the Class III Solution Mining Injection Wells and the Project Area
- Attachment C Corrective Action Plan for Artificial Penetrations into Injection Zone within Area of Review
- Attachment D Injection Well Construction Plan with Injection Well Construction Details
- Attachment E Injection Well Operating Plan and Procedures
- Attachment F Monitoring, Recording, and Reporting Plan
- Attachment G Contingency Plan for Well Shut-ins or Well Failures
- Attachment H Plugging and Abandonment Plan
- Attachment I Financial Responsibility

This major modification of the original permit is based upon representations made by the permittee and other information contained in the administrative record. It is the responsibility of the permittee to read and understand all provisions of this permit.

Any person who violates the Utah Water Quality Act (UWQA), or any permit, rule, or order adopted under it, is subject to the provisions of section UCA 19-5-115 of the UWQA governing violations.

This permit shall become effective Month Day, 2015

This permit and the authorization to inject shall be issued for the life of the project as described
in Part III A – Duration of Permit of this permit unless terminated.

Walter L. Baker, P.E.
Director
Utah Division of Water Quality

PART II. GENERAL PERMIT CONDITIONS

A. EFFECT OF PERMIT

The permittee is allowed to engage in underground injection in accordance with the conditions of this permit. The permittee, authorized by this permit, shall not construct, operate, maintain, convert, plug, abandon or conduct any other injection activity in a manner that allows the movement of fluid containing any contaminant into underground sources of drinking water (USDW), if the presence of that contaminant may cause a violation of any primary drinking water standard under the Utah Public Drinking Water Administrative Rules, UAC R309-200 and 40 CFR Part 141, or may otherwise adversely affect the health of persons. Any underground injection activity not specifically authorized in this permit is prohibited unless otherwise authorized-by-rule or by another UIC permit. Compliance with this permit does not constitute a defense to any action brought under the Utah Water Quality Act (UWQA) Title 19, Chapter 5 Utah Code Annotated 1953, or any other common or statutory law or regulation. Issuance of this permit does not authorize any injury to persons or property, any invasion of other private rights, or any infringement of State or local law or regulations. Nothing in this permit shall be construed to relieve the permittee of any duties under applicable regulations.

B. SEVERABILITY

The provisions of this permit are severable. If any provision of this permit or the application of any provision of this permit to any circumstance is held to be invalid, the application of such provision to other circumstances and the remainder of this permit shall not be affected thereby.

C. CONFIDENTIALITY

In accordance with Utah Code 19-1-306 (Records of the Department of Environmental Quality), Utah Code 63G-2-309 (Confidentiality Claims), and Utah Code 19-5-113 (DWQ Records and Reports Required by Owners/Operators) any information deemed by the permittee to be entitled to trade secret protection submitted to the DWQ pursuant to this permit may be claimed as confidential by the submitter. Any such claim must be asserted at the time of submission by stamping the words "Confidential Business Information" on each page containing such information. If no claim is made at the time of submission, the DWQ may make the information available to the public without further notice. Claims of confidentiality may be denied by the DWQ according to the procedures detailed in Utah Code 63G-2 and the federal Freedom of Information Act (FOIA). Claims of confidentiality for the following information will be denied as per UAC R317-7-9.7:

- 1. The name and address of the permittee.
- 2. Information that deals with the existence, absence or level of contaminants in drinking water.

D. CONDITIONS APPLICABLE TO ALL UIC PERMITS (40CFR144.51)¹

The following conditions are required for all Class III permits. Specific requirements for implementing these conditions are included in Part III of this permit, as necessary.

1. Duty to Comply (40CFR144.51(a))

The permittee shall comply with all conditions of this permit. Any permit noncompliance constitutes a violation of the Safe Drinking Water Act and the UWQA and is grounds for enforcement action, permit termination, revocation and re-issuance, modification; or for denial of a permit renewal application; except that the permittee need not comply with the provisions of this permit to the extent and for the duration such noncompliance is authorized in an emergency permit issued in accordance with UAC R317-7-8 (40 CFR 144.34). Such noncompliance may also be grounds for enforcement action under the Utah Solid and Hazardous Waste Act (USHWA), Title 19, Chapter 6, Utah Code Annotated 1979.

2. Duty to Reapply (40CFR144.51(b))

If the permittee wishes to continue an activity regulated by this permit after the expiration date of this permit, the permittee must apply for and obtain a new permit. The permittee shall submit a complete permit renewal application at least 180 days before this permit expires. While Class III permits are typically issued for the life of the project, unforeseen circumstances may require the permittee to reapply for a permit. Class III well permits shall be reviewed by the Director at least once every five years to determine whether it should be modified, revoked and reissued, or terminated.

3. Need to Halt or Reduce Activity Not a Defense (40CFR144.51(c))

It shall not be a defense for a permittee in an enforcement action that it would have been necessary to halt or reduce the permitted activity in order to maintain compliance with the conditions of this permit.

4. Duty to Mitigate (40CFR144.51(d))

The permittee shall take all reasonable steps to minimize or correct any adverse impact on the environment resulting from noncompliance with this permit.

5. Proper Operation and Maintenance (40CFR144.51(e))

The permittee shall at all times properly operate and maintain all facilities and systems of treatment and control (and related appurtenances) which are installed or used by the permittee to achieve compliance with the conditions of this permit. Proper operation and maintenance includes effective performance, adequate

¹ Parenthetical references to the Code of Federal Regulations (CFR) and / or the Utah Administrative Code (UAC) for the UIC Program indicate the requirement for inclusion in the permit.

funding, adequate operator staffing and training, and adequate laboratory and process controls, including appropriate quality assurance procedures. This provision requires the operation of back-up or auxiliary facilities or similar systems only when necessary to achieve compliance with the conditions of this permit.

6. Permit Actions

(40CFR144.51(f), 40 CFR 124.5, 40 CFR 144.38, 40 CFR 144.39, 40 CFR 144.41)

This permit may be modified, revoked and reissued, or terminated either at the request of any interested person (including the permittee) or upon the Director's initiative. However, permits may only be modified, revoked and reissued, or terminated for the reasons specified in sections a) and b) below. All requests shall be in writing and shall contain facts or reasons supporting the request. The filing of a request for a permit modification, revocation and re-issuance, or termination on the part of the permittee, does not stay any permit condition. This permit may be transferred according to the procedures given in section d).

a) Modify or Revoke and Re-Issue Permits

When the Director receives any information (for example, inspects the facility, receives information submitted by the permittee as required in the permit, receives a request for modification or revocation and reissuance, or conducts a review of the permit file), the Director may determine whether or not one or more of the causes listed in paragraphs (1) and (2) of this section for modification or revocation and reissuance or both exist. If cause exists, the Director may modify or revoke and reissue the permit accordingly, subject to the limitations of paragraph (3) of this section, and may request an updated application if necessary. When a permit is modified, only the conditions subject to modification are reopened. If a permit is revoked and reissued, the entire permit is reopened and subject to revision and the permit is reissued for a new term. If cause does not exist under this section a) or under section c) for minor modifications, the Director shall not modify or revoke and reissue the permit. If a permit modification satisfies the criteria for minor modifications in section c) the permit may be modified without a draft permit or public review. Otherwise, a draft permit must be prepared and other procedures in 40 CFR 124, incorporated by reference into the Utah UIC Program rules (hereafter referred to as '40 CFR 124'), must be followed.

- (1) Causes for modification. For Class III wells the following may be causes for revocation and reissuance as well as modification.
 - i. Alterations. There are material and substantial alterations or additions to the permitted facility or activity which occurred after permit issuance which justify the application of permit conditions that are different or absent in the existing permit.

- ii. Information. The Director has received information. For UIC area permits, this cause shall include any information indicating that cumulative effects on the environment are unacceptable.
- iii. New regulations. The standards or regulations on which the permit was based have been changed by promulgation of new or amended standards or regulations or by judicial decision after the permit was issued.
- iv. Compliance schedules. The Director determines good cause exists for modification of a compliance schedule, such as an act of God, strike, flood, or materials shortage or other events over which the permittee has little or no control and for which there is no reasonably available remedy. See also paragraph (3) under section c) Minor Modification of Permit).
- (2) Causes for modification or revocation and reissuance. The following are causes to modify or, alternatively, revoke and reissue a permit:
 - i. Cause exists for termination under section b), and the Director determines that modification or revocation and reissuance is appropriate.
 - ii. The Director has received notification (as required in the permit, see paragraph (4) under section c) Minor Modification of Permit) of a proposed transfer of the permit. A permit also may be modified to reflect a transfer after the effective date of an automatic transfer (see paragraph (2) of section d) Transfer of Permit) but will not be revoked and reissued after the effective date of the transfer except upon the request of the new permittee.
 - iii. A determination that the waste being injected is a hazardous waste as defined in 40 CFR 261.3 either because the definition has been revised, or because a previous determination has been changed.
- (3) Facility siting. Suitability of the facility location will not be considered at the time of permit modification or revocation and reissuance unless new information or standards indicate that a threat to human health or the environment exists which was unknown at the time of permit issuance.

b) Termination of Permit

- (1) The Director may terminate a permit during its term, or deny a permit renewal application for the following causes:
 - i. Noncompliance by the permittee with any condition of the permit;
 - ii. The permittee's failure in the application or during the permit issuance process to disclose fully all relevant facts, or the permittee's misrepresentation of any relevant facts at any time; or

- A determination that the permitted activity endangers human health or the environment and can only be regulated to acceptable levels by permit modification or termination;
- (2) The Director shall follow the applicable procedures in 40 CFR 124 in terminating any permit under this section.

c) Minor Modification of Permit

Upon the consent of the permittee, the Director may modify a permit to make the corrections or allowances for changes in the permitted activity listed in this section, without following the procedures of 40 CFR 124. Any permit modification not processed as a minor modification under this section must be made for cause and with 40 CFR 124 draft permit and public notice as required in section a). Minor modifications may only:

- (1) Correct typographical errors;
- (2) Require more frequent monitoring or reporting by the permittee;
- (3) Change an interim compliance date in a schedule of compliance, provided the new date is not more than 120 days after the date specified in the existing permit and does not interfere with attainment of the final compliance date requirement; or
- (4) Allow for a change in ownership or operational control of a facility where the Director determines that no other change in the permit is necessary, provided that a written agreement containing a specific date for transfer of permit responsibility, coverage, and liability between the current and new permittee has been submitted to the Director.
- (5) Change quantities or types of fluids injected which are within the capacity of the facility as permitted and, in the judgment of the Director, would not interfere with the operation of the facility or its ability to meet conditions described in the permit and would not change its classification.
- (6) Change construction requirements approved by the Director pursuant to 40 CFR 144.52(a)(1) (establishing UIC permit conditions), provided that any such alteration shall comply with the requirements of 40 CFR 144 and 40 CFR 146.
- (7) Amend a plugging and abandonment plan which has been updated.

d) Transfer of Permit

(1) Transfers by Modification. Except as provided in paragraph (2) of this section, a permit may be transferred by the permittee to a new owner or operator only if the permit has been modified or revoked and reissued (under paragraph (2)(ii) under section a)), or a minor modification made (under paragraph (4) of section c)) to identify the new permittee and incorporate such other requirements as may be necessary under the Safe Drinking Water Act.

- (2) Automatic Transfers. As an alternative to transfers under paragraph (1) of this section, any UIC permit for a well not injecting hazardous waste or injecting carbon dioxide for geologic sequestration may be automatically transferred to a new permittee if:
 - i. The current permittee notifies the Director at least 30 days in advance of the proposed transfer date referred to in paragraph (2)(ii) of this section;
 - ii. The notice includes a written agreement between the existing and new permittee containing a specific date for transfer of permit responsibility, coverage, and liability between them, and the notice demonstrates that the following financial responsibility requirements of 40 CFR 144.52(a)(7) will be met by the new permittee:

The permittee, including the transferor of a permit, is required to demonstrate and maintain financial responsibility and resources to close, plug, and abandon the underground injection operation in a manner prescribed by the Director until:

- (A) The well has been plugged and abandoned in accordance with an approved plugging and abandonment plan and submitted a plugging and abandonment report; or
- (B) The well has been converted; or
- (C) The transferor of a permit has received notice from the Director that the owner or operator receiving transfer of the permit, the new permittee, has demonstrated financial responsibility for the well.

The permittee shall show evidence of such financial responsibility to the Director by the submission of a surety bond, or other adequate assurance, such as a financial statement or other materials acceptable to the Director.

iii. The Director does not notify the existing permittee and the proposed new permittee of intent to modify or revoke and reissue the permit. A modification under this paragraph may also be a minor modification under section c) – Minor Modification of Permit. If this notice is not received, the transfer is effective on the date specified in the agreement mentioned in paragraph (2)(ii) of this section.

7. Property Rights (40CFR144.51(g))

This permit does not convey any property rights of any sort, or any exclusive privilege.

8. Duty to Provide Information (40CFR144.51(h))

The permittee shall furnish to the Director within a time specified, any information which the Director may request to determine whether cause exists for modifying, revoking and re-issuing, or terminating this permit, or to determine compliance with this permit. The permittee shall also furnish to the Director upon request, copies of records required to be kept by this permit.

9. Inspection and Entry (40CFR144.51(i))

The permittee shall allow the Director, or an authorized representative, upon the presentation of credentials and other documents as may be required by the law, to:

- a) Enter upon the permittee's premises where a regulated facility or activity is located or conducted, or where records must be kept under the conditions of this permit;
- b) Have access to and copy, at reasonable times, any records that are kept under the conditions of this permit;
- c) Inspect at reasonable times any facilities, equipment (including monitoring and control equipment), practices, or operations regulated or required under this permit; and
- d) Sample or monitor at reasonable times, for the purposes of assuring permit compliance or as otherwise authorized by the SDWA and / or UWQA any substances or parameters at any location.

10. Monitoring and Records (40CFR144.51(j))

- a) Samples and measurements taken for the purpose of monitoring shall be representative of the monitored activity.
- b) The permittee shall retain records of all monitoring information, including the following:
 - (1) Calibration and maintenance records and all original strip chart recordings for continuous monitoring instrumentation, copies of all reports required by this permit, and records of all data used to complete the application for this permit, for a period of at least 3 years from the date of the sample, measurement, report, or application. This period may be extended by request of the Director at any time; and
 - (2) The nature and composition of all injected fluids until three years after the completion of any plugging and abandonment as appropriate. The Director may require the owner or operator to deliver the records to the Director at the conclusion of the retention period.
- c) Records of monitoring information shall include:
 - (1) The date, exact place, and time of sampling or measurements;
 - (2) The individual(s) who performed the sampling or measurements;

- (3) The date(s) analyses were performed;
- (4) The names of individual(s) who performed the analyses;
- (5) The analytical techniques or methods used; and
- (6) The results of such analyses.

11. Signatory Requirements (40CFR144.51(k))

All reports or other information, submitted as required by this permit or requested by the Director, shall be signed and certified as follows:

- a) Applications. All permit applications shall be signed as follows:
 - (1) For a corporation: by a responsible corporate officer. For the purpose of this section, a responsible corporate officer means;
 - A president, secretary, treasurer, or vice president of the corporation in charge of a principal business function, or any other person who performs similar policy- or decision-making functions for the corporation, or
 - ii. the manager of one or more manufacturing, production, or operating facilities employing more than 250 persons or having gross annual sales or expenditures exceeding \$25 million (in second-quarter 1980 dollars), if authority to sign documents has been assigned or delegated to the manager in accordance with corporate procedures.

Note:

DEQ does not require specific assignments or delegations of authority to responsible corporate officers identified in 40 CFR 144.32(a)(1)(i). DEQ will presume that these responsible corporate officers have the requisite authority to sign permit applications unless the corporation has notified the Director to the contrary. Corporate procedures governing authority to sign permit applications may provide for assignment or delegation to applicable corporate positions under 40 CFR 144.32(a)(1)(ii) rather than to specific individuals.

- (2) For a partnership or sole proprietorship: by a general partner or the proprietor, respectively; or
- (3) For a municipality, State, Federal, or other public agency: by either a principal executive officer or ranking elected official. For purposes of this section, a principal executive officer of a Federal agency includes: (i) The chief executive officer of the agency, or (ii) a senior executive officer having responsibility for the overall operations of a principal geographic unit of the agency (e.g., Regional Administrators of EPA).
- b) Reports. All reports required by permits and other information requested by the Director shall be signed by a person described in section a), or by a duly authorized representative of that person. A person is a duly authorized representative only if:

- (1) The authorization is made in writing by a person described in paragraph a) of this section:
- (2) The authorization specifies either an individual or a position having responsibility for the overall operation of the regulated facility or activity, such as the position of plant manager, operator of a well or a well field, superintendent, or position of equivalent responsibility. (A duly authorized representative may thus be either a named individual or any individual occupying a named position); and
- (3) The written authorization is submitted to the Director.
- c) Changes to authorization. If an authorization under section b) is no longer accurate because a different individual or position has responsibility for the overall operation of the facility, a new authorization satisfying the requirements of section b) must be submitted to the Director prior to or together with any reports, information, or applications to be signed by an authorized representative.
- d) Certification. Any person signing a document under section a) or b) shall make the following certification:

"I CERTIFY UNDER PENALTY OF LAW THAT THIS DOCUMENT AND ALL ATTACHMENTS WERE PREPARED UNDER MY DIRECTION OR SUPERVISION IN ACCORDANCE WITH A SYSTEM DESIGNED TO ASSURE THAT QUALIFIED PERSONNEL PROPERLY GATHER AND EVALUATE THE INFORMATION SUBMITTED BASED ON MY INQUIRY OF THE PERSON OR PERSONS WHO MANAGE THE SYSTEM, OF THOSE PERSONS DIRECTLY RESPONSIBLE FOR GATHERING THE INFORMATION, THE INFORMATION SUBMITTED IS, TO THE BEST OF MY KNOWLEDGE AND BELIEF, TRUE, ACCURATE, AND COMPLETE. I AM AWARE THAT THERE ARE SIGNIFICANT PENALTIES FOR SUBMITTING FALSE INFORMATION, INCLUDING THE POSSIBILITY OF FINE AND IMPRISONMENT FOR KNOWING VIOLATIONS."

12. Reporting Requirements (40CFR144.51(1))

All requirements for reporting the following items are specified in Part III (H) of the permit.

a) Planned Changes

The permittee shall give written notice to the Director, as soon as possible, of any planned physical alterations or additions to the UIC-permitted facility. Notification of planned changes on the part of the permittee does not stay any permit condition.

b) Anticipated Noncompliance

The permittee shall give advance notice to the Director of any planned changes in the permitted facility or activity that may result in noncompliance with permit requirements. Notification of anticipated noncompliance on the part of the permittee does not stay any permit condition.

c) Permit Transfers

This permit is not transferable to any person except in accordance with section d) of Permit Actions – Transfer of Permit. The Director may require modification or revocation and re-issuance of the permit to change the name of the permittee and incorporate such other requirements as may be necessary under the Safe Drinking Water Act and / or the UWQA.

d) Monitoring

All reporting requirements of monitoring results shall be reported at the intervals specified in Part III (H) of this permit.

e) Compliance Schedule

All reports of compliance or noncompliance with, or any progress reports on, interim and final requirements contained in any compliance schedule specified in Part III (B) of this permit shall be submitted no later than 30 days following each schedule date as specified in Part III (H) of this permit.

f) Endangering Noncompliance

The permittee shall report to the Director any noncompliance that may endanger health or the environment, as follows:

(1) Twenty-four Hour Reporting

Endangering noncompliance information shall be provided orally within 24 hours from the time the permittee becomes aware of the circumstances. Such reports shall include, but not be limited to, the following information:

- i. Any monitoring or other information that indicates any contaminant may cause an endangerment to a USDW, or
- Any noncompliance with a permit condition, or malfunction of the injection system, which may cause fluid migration into or between USDWs.

(2) Five-day Reporting

A written submission shall be provided within five days of the time the permittee becomes aware of the circumstances of the endangering noncompliance. The written submission shall contain a description of the noncompliance and its cause, the period of noncompliance, including exact dates and times, and if the noncompliance has not been corrected, the anticipated time it is expected to continue; and steps taken or planned to reduce, eliminate, and prevent recurrence of the noncompliance.

g) Other Noncompliance

The permittee shall report all instances of noncompliance not reported under 12d) (Monitoring Reports), 12e) (Compliance Schedule Reports), or 12f) (Endangering Noncompliance Monitoring) of this section in the next Monitoring Report. The reports shall contain a description of the noncompliance and its cause, the period of noncompliance, including exact dates and times, and if the noncompliance has not been corrected,

the anticipated time it is expected to continue; and steps taken or planned to reduce, eliminate, and prevent recurrence of the noncompliance.

h) Other Information

When the permittee becomes aware of a failure to submit any relevant facts in the permit application or submitted incorrect information in a permit application or in any report to the Director, the permittee shall submit such facts or information within 10 days after becoming aware of the failure to submit relevant facts.

13. Requirements Prior to Commencing Injection (40CFR144.51(m))

- a) For new injection well authorized by individual permit, a new injection well may not commence injection until construction is complete, and
 - (1) The permittee has submitted notice of completion of construction to the Director; and
 - (2) Either of the following:
 - i. The Director has inspected or otherwise reviewed the new injection well and finds it is in compliance with the conditions of the permit; or
 - ii. The permittee has not received notice from the Director of his or her intent to inspect or otherwise review the new injection well within 13 days of the date of the notice in section a), in which case prior inspection or review is waived and the permittee may commence injection. The Director shall include in his notice a reasonable time period in which he shall inspect the well.
- b) For new injection wells authorized by an area permit under UAC R317-7-7 (40 CFR 144.33), all requirements prior to commencing injection are specified in Part III (E) of the permit.

14. Notification Prior to Conversion or Abandonment. (40CFR144.51(n))

The permittee shall notify the Director at such times as the permit requires before conversion or abandonment of the well or in the case of area permits before closure of the projects.

15. Plugging and Abandonment Requirements. (40CFR144.51(o))

A Class III permit shall include, conditions for developing a plugging and abandonment plan that meets the applicable requirements of UAC R317-7 to ensure that plugging and abandonment of the well will not allow the movement of fluids into or between USDWs. If the plan meets the plugging and abandonment requirements of UAC R317-7, the Director shall incorporate it into the permit as a permit condition. Where the review of the plan submitted in the permit application indicates the plan is inadequate, the Director may require the applicant to revise the plan, prescribe conditions meeting the requirements of this paragraph, or deny the permit. For purposes of this paragraph, temporary or

intermittent cessation of injection operations is not abandonment. All requirements for implementing the approved plugging and abandonment plan are specified in Part III (J) of this permit.

16. Plugging and Abandonment Report. (40CFR144.51(p))

All requirements for submitting a plugging and abandonment report are specified in Part III (H) of this permit.

17. Duty to Establish and Maintain Mechanical Integrity. (40CFR144.51(q))

- a) The owner or operator of a Class III well shall establish prior to commencing injection or on a schedule determined by the Director, and thereafter maintain mechanical integrity as defined in 40CFR146.8.
- b) When the Director determines that a Class III well lacks mechanical integrity pursuant to 40CFR146.8, written notice of this determination shall be given to the owner or operator. Unless the Director requires immediate cessation, the owner or operator shall cease injection into the well within 48 hours of receipt of the Director's determination. The Director may allow plugging of the well pursuant to the requirements of UAC R317-7 or require the permittee to perform such additional construction, operation, monitoring, reporting and corrective action as is necessary to prevent the movement of fluid into or between USDWs caused by the lack of mechanical integrity. The owner or operator may resume injection upon written notification from the Director that the owner or operator has demonstrated mechanical integrity pursuant to 40CFR146.8.
- c) The Director may allow the owner/operator of a well which lacks internal mechanical integrity pursuant to Part III (I)(1)(a) of this permit to continue or resume injection, if the owner or operator has made a satisfactory demonstration that there is no movement of fluid into or between USDWs.

PART III. SPECIFIC PERMIT CONDITIONS

A. DURATION OF PERMIT

(R317-7-9.5 and 40CFR144.36)

This UIC Class III Solution Mining permit shall be issued for the life time of the project. The Director of the Utah Division of Water Quality (hereafter referred to as 'the Director') shall review this permit once every five (5) years to determine whether it should be modified, revoked and re-issued, terminated, or undergo minor modification according to the requirements of Part II (D)(6) of this permit.

B. COMPLIANCE SCHEDULE

(40CFR144.53)

Intrepid must address each of the following conditions within the time period indicated for each item. Failure to do so may result in the termination of the permit according to Part II(D)(6)(b) of this permit.

1. Construction Plan

Intrepid shall submit for the Director's approval a revised Construction Plan, which meets the requirements of Part III (D) of this permit, for all Class III injection wells, any production well that may be used for injection, and any stratigraphic test well. The Plan shall be submitted within 90 days of the effective date of this permit modification but before construction of any new injection well.

2. Operating Plan

Intrepid shall submit for the Director's approval a revised Operating Plan which meets the requirements of Part III (F) of this permit, for all injection wells including production wells that may be used for injection. The Plan shall be submitted within 90 days of the effective date of this permit modification but before the construction of any new injection well. Intrepid shall include new operating protocols to address the use of the Sylvite 5 mine for excess brine storage.

3. Monitoring, Recording and Reporting Plan

Intrepid shall submit for the Director's approval a revised Monitoring, Recording and Reporting Plan, which meets the requirements of Part III (G and H) of this permit, for all injection wells including production wells that may be used for injection. The Plan shall be submitted within 90 days of the effective date of this permit modification but before construction of any new injection well. Intrepid shall include new monitoring, recording and reporting protocols to address the use of the Sylvite 5 mine for excess brine storage.

Intrepid shall include with the monitoring, recording and reporting plan a piping and instrumentation diagram (P&ID) for all fluid movement into and out of the wells, sampling points, valves, etc.

4. Plugging and Abandonment Plan

Intrepid shall submit for the Director's approval a revised Plugging and Abandonment Plan, which meets the requirements of Part III (J) of this permit, to include all injection wells, production wells that may be used for injection and not previously addressed in earlier Plans. The Plan shall be submitted within 90 days of the effective date of this permit but before plugging and abandonment

5. Installation of Continuous Monitoring System

Intrepid shall install a continuous monitoring system to collect injection pressure, injection rate, injection volume, injection temperature, extraction rate, extraction volume, extraction temperature for all caverns.

a) Monitoring Equipment Installation

Intrepid shall have the monitoring equipment of the continuous monitoring system installed no later than 1 year after the effective date of this permit. A report of the achievement of this interim task shall be submitted to the Director no later than 30 days after deadline for completing this task.

b) Continuous Data Logging

Intrepid shall have the database of the continuous monitoring system operational and be collecting continuous data no later than 2 years after the effective date of this permit. A report of the achievement of this interim task shall be submitted to the Director no later than 30 days after deadline for completing this task.

C. CORRECTIVE ACTION

(40CFR144.52(2), 40CFR144.55, 40CFR146.7)

Intrepid shall identify all artificial penetrations into the permitted injection zones for the solution mining operation that lie within the 2-mile radius area of review of the project area. For such wells which are improperly sealed, completed, or abandoned, Intrepid shall submit a Corrective Action Plan consisting of such steps or modifications as are necessary to prevent movement of fluid into underground sources of drinking water (USDWs) and/or into the Colorado River. The approved and enforceable Corrective Action Plan, if required, is included as Attachment C of this permit.

As of the effective date of this permit or the date the permit was last reviewed, a corrective action plan was not required.

D. CONSTRUCTION REQUIREMENTS (R317-7-10.1(B) and 40CFR146.32)

1. Class III Injection Well Construction Standards

Each well shall be constructed according to the requirements for Class III wells set forth in R317-7-10.1(B) and 40CFR146.32 details of which are included in the following permit conditions.

2. Construction Plan

The approved and enforceable Construction Plan is included as Attachment D of this permit.

3. Changes to the Construction Plan

Changes to the approved Construction Plan must be approved by the Director as a minor modification of the permit according to Part II (D)(6)(c)(6) of this permit. No such changes may be physically incorporated into construction of the well or the development of the cavern prior to approval of the modification by the Director. All changes must comply with UAC R317-7 and those sections of 40CFR144 and 40CFR146 incorporated by reference in the state rule.

4. Casing and Cement

Regulatory Reference: All new Class III wells shall be cased and cemented to prevent the migration of fluids into or between underground sources of drinking water. The Director may waive the cementing requirement for new wells in existing projects or portions of existing projects where there is substantial evidence that no contamination of underground sources of drinking water would result. It is the permittee's responsibility to provide such evidence to the Director. The casing and cement used in the construction of each newly drilled well shall be designed for the life expectancy of the well. The permittee shall consider the following factors in designing a casing and cementing program for the well:

- (1) Depth to the injection zone;
- (2) Injection pressure, external pressure, internal pressure, axial loading, etc.;
- (3) Hole size;
- (4) Size and grade of all casing strings (wall thickness, diameter, nominal weight, length, joint specification, and construction material);
- (5) Corrosiveness of injected fluids and formation fluids;
- (6) Lithology of injection and confining zones; and
- (7) Type and grade of cement.

The following requirements pertaining to the cement and casing shall apply:

a) Only new casing shall be installed.

- b) Surface and intermediate casing strings shall be used to protect USDWs above the uppermost mine.
- All casings shall be cemented to protect USDWs and other subsurface resources.
- d) A minimum of one cemented casing shall be set across all non-salt formations.
- e) Appropriate cement shall be used for cementing across salt formations.
- f) Centralizers shall be used on all cemented casing strings and shall be placed to optimize the proper placement of cement in casing-borehole annulus.
- g) Boreholes shall be conditioned prior to running cement.

5. Tubing / Packer

All wells operated in pressurized mode shall be constructed to inject/extract through tubing connected to a packer set at the base of Clastic 2 or lower, with the annulus filled with non-corrosive/non-toxic liquid. The operator may install a tubing string inside the tubing string which is connected to the packer if desired.

6. Logging and Testing

Regulatory Reference: Appropriate logs and other tests shall be conducted during the drilling and construction of new Class III wells. A descriptive report interpreting the results of such logs and tests shall be prepared by a knowledgeable log analyst and submitted to the Director. The logs and tests appropriate to each type of Class III well shall be determined based on the intended function, depth, construction and other characteristics of the well, availability of similar data in the area of the drilling site and the need for additional information that may arise from time to time as the construction of the well progresses. Deviation checks shall be conducted on all holes where pilot holes and reaming are used, unless the hole will be cased and cemented by circulating cement to the surface. Where deviation checks are necessary they shall be conducted at sufficiently frequent intervals to assure that vertical avenues for fluid migration in the form of diverging holes are not created during drillings.

All logging and test results must be made available to DWQ upon request.

The following geophysical logs and tests must be performed during construction of each Class III injection well:

- a) Cement Evaluation Logs and Background Gamma Ray Logs shall be run on each casing string placed directly adjacent to bare formations.
- b) Background Temperature Log shall be run on each new horizontal well after it has time to remain static for a minimum of two days following drilling, and prior to startup of injection/extraction. This log shall be run from the surface down to where the tool starts to fall into the curve of the horizontal well.

- c) Casing Inspection Logs (ultrasonic or electromagnetic flux) shall be run on last cemented casing seated at the top of the injection zone (base of Clastic 2) from casing seat to surface. Multi-arm casing inspection logs may be run in the deviated portion of wells into Sylvite 9.
- d) Casing Pressure Test according to Part III(I)(9)(a) of this permit.

7. Injection Zone Characterization

- a) Where the injection zone is a formation which is naturally water-bearing the following information concerning the injection zone shall be determined or calculated for new Class III wells or projects:
 - (1) Fluid pressure;
 - (2) Fracture pressure; and
 - (3) Physical and chemical characteristics of the formation fluids.
- b) Where the injection formation is not a water-bearing formation, only the fracture pressure must be submitted.
- c) The approved and enforceable Formation Testing Program is included in the Construction Plan in Attachment D of this permit.

8. Well Stimulation Program

If the operator intends to stimulate the well to clean the well bore, enlarge channels, and increase pore space in the interval to be injected thereby enhancing the injectivity of the well, a Well Stimulation Program must be prepared for the Director's approval and included in the Construction Plan in Attachment D of this permit. Well stimulation commonly refers to hydraulic fracturing, acid fracturing, and matrix acidification. Well stimulation does not include the process of solution mining the potash ore which includes under-reaming, freshwater injection to enlarge the boreholes being drilled, and other drilling and solution mining activities.

9. Monitoring Wells

Other than the use of Shaft #2 to measure fluid levels in the Sylvite 5 mine, no monitoring wells are required by this permit.

10. Additional Construction Requirements

- a) New Well Construction Plan No less than 30 days prior to the planned construction of a new well, the permittee shall submit individual plans, which meet the requirements of this section, for each new well to be constructed, for review and approval by the Executive Secretary. Well construction may begin only after receipt of written approval from the Director.
- b) New Cavern No less than 90 days prior to drilling new wells for the creation of a new cavern, Intrepid shall submit for the Director's approval a new

geomechanical analysis of mine site and revised construction, operating, monitoring and plugging and abandonment plans to address the new cavern(s).

c) New Stratigraphic Wells (Core Holes) – No less than 30 days prior to the planned construction of a new stratigraphic well, the permittee shall submit individual plans, which meet the requirements of this section, for each new stratigraphic well to be constructed, for review and approval by the Director. Stratigraphic well construction may begin only after receipt of written approval from the Director.

E. REQUIREMENTS PRIOR TO SOLUTION MINING (40CFR146.34(b))

In accordance with Part II (D)(13) of this permit, the following requirements must be met prior to the commencement of solution mining:

1. Well Completion Report

The operator shall submit for the Director's review an injection well completion report consisting of:

- a) All available logging and testing data on the well that is relevant to mechanical integrity of the well and presence or absence of a USDW (casing pressure test data, casing inspection logs, cement evaluation logs, radioactive tracer test logs, spontaneous potential logs, downhole fluid tester data, etc.;
- b) Results of mechanical integrity testing for each new well;
- c) Actual maximum injection pressure and injection flow rate;
- d) Results of the formation testing program;
- e) Actual solution mining procedures;
- f) Status of all wells requiring corrective action within the area of review, if applicable;
- g) Detailed 'As-Built' Well Schematic including:
 - (1) Casing details including size, weight, grade and setting depths,
 - (2) Cement details including type, special formulations, calculated volumes, actual pumped volumes, and yield (cubic feet / sack),
 - (3) Formation horizons, and
 - (4) Groundwater horizons.
- h) Explanation and justification for any deviations from approved plan.

2. Director's Approval to Commence Solution Mining

Within 14 days after receipt of the well completion report, the Director shall provide written notice denying or granting approval to commence solution mining.

F. OPERATING REQUIREMENTS

(R317-7-10.2(A))

1. Class III Injection Well Operation Standards

Operating requirements for the drilling and solution mining of each well are set forth in R317-7-10.2(A) details of which are included in the following permit conditions.

2. Operating Plan

The approved and enforceable Operating Plan that meets all the operating requirements of this section is included as Attachment E of this permit.

3. Maximum Allowable Surface Injection Pressure (MASIP)

Except during well stimulation, the maximum allowable surface injection pressure (MASIP) at the wellhead shall be calculated

- a) to ensure that pressure in the injection zone does not initiate new fractures or propagate existing fractures in the confining zones; and
- b) to ensure that pressure in the mines does not cause migration of injectate or formation fluids into an USDW; and
- to ensure that pressure in the mines does not cause migration of injectate or formation fluids into the Colorado River.

4. Borehole - Casing Annulus Injection Prohibited

Injection between the outermost casing protecting USDW's and the well bore is prohibited.

5. Additional Operating Requirements

- a) Injection Formations Injection shall be limited to the base of Clastic 2 where it contacts the Salt 3 zone of the Paradox Formation and below, down to and including the Sylvite 9 salt zone.
- b) Injectate Fluid Limitations Injection fluid is limited to:
 - (1) Colorado River water, and
 - (2) Brine from the Tailings Lake, and
 - (3) Brine from the Sylvite 5 mine, and

- (4) Brine from Sylvite 9 mine, and
- (5) Brine recovered from environmental reclaim ponds.
- c) Fluid Levels in Shaft #2 The fluid level in Shaft #2 shall be maintained below the bottom of the Colorado River channel. To this end, the depth of the fluid level in Shaft #2 as measured from the casing collar shall not be less than 125 feet. If in the future it is determined that this depth is not below the bottom of the Colorado River channel, the 125-ft depth will be increased.
- d) Injection / Extraction Ratios During the time when Colorado River water is injected, the injection / extraction ratio shall not exceed 1.08. During the time when brine is injected, the injection / extraction ratio shall not exceed 1.02.

G. MONITORING AND RECORDING REQUIREMENTS (R317-7-10.3(B), 40CFR144.54, and 40CFR146.34)

1. Class III Injection Well Monitoring and Recording Standards

Monitoring and recording requirements for the drilling and solution mining of each well are set forth in R317-7-10.3(B) and 40CFR144.54 details of which are included in the following permit conditions.

2. Utah UIC Quality Assurance Project Plan (QAPP)

All monitoring, recording, and reporting of environmental data for the UIC Program shall comply with the most current revision of the Utah UIC QAPP.

3. Monitoring, Recording and Reporting Plan

The approved and enforceable Monitoring, Recording and Reporting Plan that meets all the monitoring and recording requirements of this section is included as Attachment F of this permit.

4. Monitoring Equipment and Methods

Regulatory Reference: All monitoring equipment shall be properly selected, installed, used, and maintained according to the manufacturer's specifications so as to yield data which are representative of the monitored activity. All monitoring methods shall be properly selected and implemented at appropriate intervals and frequency so as to yield data which are representative of the monitored activity. Documentation verifying, if applicable, the proper selection, installation, use, and maintenance of monitoring equipment and the proper implementation of monitoring methods shall be made available to the Director upon request.

5. Injectate Characterization

<u>Regulatory Reference:</u> The permittee shall monitor the nature of injected fluids with sufficient frequency to yield representative data on its characteristics. The permittee shall provide qualitative analysis and ranges in concentrations of all

monitored constituents, listed below, of injected fluids. Whenever the injection fluid is modified to the extent that this analysis is incorrect or incomplete, a new analysis shall be provided to the Director. The permittee may request confidentiality in accordance with Part II C of this permit. If the information is proprietary the permittee may, in lieu of the ranges in concentrations, choose to submit maximum concentrations which shall not be exceeded. In such a case the permittee shall retain records of the undisclosed concentrations and provide them upon request to the Director as part of any enforcement investigation.

Intrepid shall monitor the water quality of the injectate at least quarterly or more frequently if the source of the injectate changes. The water quality of the injectate shall be analyzed for the following constituents:

- a) Inorganics: Potassium
- b) Acid Soluble Metals (unfiltered sample): Arsenic, Chromium, Selenium, Zinc
- c) Field Measurements: pH, Temperature, Specific Conductivity

6. Injection Pressure, Injection Rate, and Injection Volume

<u>Regulatory Reference:</u> The permittee shall monitor the injection pressure and either the injection rate or injection volume semi-monthly, or metering and daily recording of injected and produced fluid volumes as appropriate.

Intrepid shall continuously monitor the injection pressure, injection rate, injection volume, injection temperature, extraction rate, extraction volume, extraction temperature for all caverns.

7. Mechanical Integrity Test (MIT)

Mechanical integrity testing shall be conducted according to Part III (I) of this permit.

8. Injection Zone Fluid Level

<u>Regulatory Reference:</u> The permittee shall monitor the fluid level in the injection zone no less frequently than semi-monthly, where appropriate. Injection zone fluid level monitoring shall be representative of the level during normal operations.

Intrepid shall monitor continuously the fluid level in Shaft #2.

9. Manifold Monitoring

Regulatory Reference: The permittee may monitor its Class III injection wells on a field or project basis rather than an individual well basis by manifold monitoring. Manifold monitoring may be used in cases of facilities consisting of more than one injection well, operating with a common manifold. Separate monitoring systems for each well are not required provided the owner/operator

demonstrates that manifold monitoring is comparable to individual well monitoring.

Intrepid does not intend to implement manifold monitoring.

10. Additional Monitoring and Recording Requirements

As of the effective date of this permit or the date the permit was last reviewed, additional permit conditions for monitoring and recording were not required.

H. REPORTING REQUIREMENTS

(R317-7-10.4(B) and 40 CFR 144.54)

1. Quarterly Monitoring Reports

a) Schedule for Submitting Quarterly Monitoring Report

<u>Quarter</u>		Report Due On:
1 st Quarter	Jan 1 – Mar 31	Apr 15
2 nd Quarter	Apr 1 – Jun 30	July 15
3 rd Quarter	Jul 1 – Sep 30	Oct 15
4 th Quarter	Oct 1 – Dec 31	Jan 15

b) Content of Quarterly Monitoring Reports

Monitoring data for the following shall be included in the quarterly monitoring reports:

- (1) Injectate Characterization
- (2) Injection Pressure daily average
- (3) Injection and Extraction Rates, Volumes, and Temperature daily average
- (4) Injection Zone Fluid Level (Shaft #2) daily average
- (5) Monitoring Wells, if applicable
- (6) Manifold Monitoring, if applicable
- (7) Noncompliance Not Previously Reported Such reports shall contain a description of the noncompliance and its cause, the period of noncompliance, including exact dates and times, and if the noncompliance has not been corrected, the anticipated time it is expected to continue; and steps taken or planned to reduce, eliminate, and prevent recurrence of the noncompliance.
- (8) Other Required Monitoring

2. Endangering Noncompliance Reporting

The permittee shall report to the Director any noncompliance that may endanger health or the environment, as follows:

a) Twenty-four Hour Reporting

Endangering noncompliance information shall be provided orally within 24 hours from the time the permittee becomes aware of the circumstances. Such reports shall include, but not be limited to, the following information:

- (1) Any monitoring or other information that indicates any contaminant may cause an endangerment to a USDW, or
- (2) Any noncompliance with a permit condition, or malfunction of the injection system, which may cause fluid migration into or between USDWs.

b) Five-day Reporting

A written submission shall be provided within five days of the time the permittee becomes aware of the circumstances of the endangering noncompliance. The written submission shall contain a description of the noncompliance and its cause, the period of noncompliance, including exact dates and times, and if the noncompliance has not been corrected, the anticipated time it is expected to continue; and steps taken or planned to reduce, eliminate, and prevent recurrence of the noncompliance.

3. Planned Changes

The permittee shall give written notice to the Director, as soon as possible, of any planned physical alterations or additions to the UIC-permitted facility. Notification of planned changes on the part of the permittee, does not stay any permit condition.

4. Anticipated Noncompliance

The permittee shall give advance notice to the Director of any planned changes in the permitted facility or activity that may result in noncompliance with permit requirements. Notification of anticipated noncompliance on the part of the permittee, does not stay any permit condition.

5. Permit Transfers

This permit is not transferable to any person except in accordance with Part II (D)(6)(d) of this permit. The current permittee shall notify the Director at least 30 days in advance of the proposed transfer date. Notification shall comply with the requirements in Part II(D)(6)(d) of this permit.

6. Compliance Schedule Reporting

Reports of compliance or noncompliance with, or any progress reports on, interim and final requirements contained in any compliance schedule specified in Part III B of this permit shall be submitted no later than 30 days following each schedule date.

7. Mechanical Integrity Reporting

a) Mechanical Integrity Demonstration - The permittee shall submit the results of any MI demonstration within 60 days after completion of the test. The permittee shall include in the report, a detailed description of the tests and the methods used to demonstrate MI. In the case of MI failure, the permittee shall also describe in detail what and when steps were taken to reestablish MI.

b) Loss of Mechanical Integrity -

- (1) In the event of a mechanical integrity failure which may potentially endanger an USDW, report to the Director verbally within 24 hours followed by submission of a written report within 5 days.
- (2) Within 15 days after loss of MI, submit to the Director a schedule indicating what will be done to restore MI to the well, or if it will be plugged.

8. Plugging and Abandonment ("As-Plugged") Report

Within 60 days after permanently or temporarily plugging and abandoning a well, the permittee shall submit a Plugging and Abandonment Report to the Director. The report shall be certified as accurate by the person who performed the plugging operation, and shall consist of either:

- a) A statement that the well was plugged in accordance with the P&A Plan(s) previously submitted to, and all conditions of approval provided by, the Director; or
- b) If the actual plugging differed from the approved plan(s), a statement and diagrams defining the actual plugging and why the Director should approve such deviation. Any deviation from the previously approved individual plugging and abandonment plans required by this permit which may endanger waters of the State of Utah, including USDWs, is cause for the Director to require the operator to re-plug the well.

9. Additional Reporting Requirements

a) Permit Review Report

Within 30 days after effective date of this permit, the permittee shall report to the Director that the person(s) responsible for implementing this permit has read and is personally familiar with all terms and conditions of this permit.

b) Electronic Reporting

In addition to submittal of the hard copy data, the permittee shall submit the required monitoring data in an Excel spreadsheet.

I. MECHANICAL INTEGRITY (R317-7-10.3(B) and 40CFR146.8)

1. Class III Injection Well Mechanical Integrity Standards

Mechanical integrity testing requirements for each Class III well are set forth in 40CFR146.8 details of which are included in the following permit conditions:

An injection well has mechanical integrity (MI) if there is:

- a) No significant leak in casing, tubing, or packer (internal MI), and
- b) No significant fluid movement into an USDW through vertical channels adjacent to the injection well bore (external MI).

2. Mechanical Integrity Testing (MIT) Methods

The following methods are allowed for demonstrating internal and external mechanical integrity of Class III injection wells:

- a) Internal MI
 - (1) **Standard Annulus Pressure Test (SAPT)** For Wells Equipped with Tubing and Packer: Following an initial casing pressure test (see Part III(I)(9)(a) Casing Pressure Tests below), monitoring of the tubing-casing annulus pressure with sufficient frequency to be representative, as determined by the Director, while maintaining an annulus pressure different from atmospheric pressure measured at the surface;
 - (2) **Standard Annulus Monitoring Test (SAMT)** For Wells Equipped with Tubing and Packer
 - (3) Radioactive Tracer Survey (RTS) Allowed by Federal Register Notice Volume 52, No. 181; Friday, September 18, 1987; Pages 35324 to 35326 and as revised by Federal Register Notice Volume 52, No. 237; Thursday, December 10, 1987; Pages 35324 to 35326. The timed-run method of running the RTS is the only method approved by EPA to demonstrate MI. The velocity-shot method is not.
 - (4) Water-Brine Interface Test (W-BIT) For Class III Salt Solution Mining Wells Only. Allowed by Federal Register Notice Volume 57, No. 7; Friday, January 10, 1992; Pages 1109 to 1112. Method, procedures and limitations for implementing the test must follow those described in the FR Notice.
 - (5) "ADA" Pressure Test
- b) External MI
 - (1) Temperature Survey
 - (2) Noise Log

- (3) Oxygen Activation Method (OAL) Final approval for use in Federal Register Notice Volume 56, Number 22; Friday, February 1, 1991, Pages 4063 to 4065.
- (4) Radioactive Tracer Survey (RTS) Allowed by Federal Register Notice Volume 52, No. 181; Friday, September 18, 1987; Pages 35324 to 35326 and as revised by Federal Register Notice Volume 52, No. 237; Thursday, December 10, 1987; Pages 35324 to 35326. The timed-run method of running the RTS is the only method approved by EPA to demonstrate MI. The velocity-shot method is not. The RTS may only be used to demonstrate external MI when the USDW is directly above the injection zone but separated from it by an impermeable confining zone.
- (5) Cementing Records + Monitoring Program If the nature of the casing precludes the use of the logging methods above, then cementing records may be used to demonstrate external MI provided the monitoring program required by Part III (G) of this permit is designed to verify the absence of significant fluid movement into an underground source of drinking water through vertical channels adjacent to the injection well bore.
- c) The Director may allow the use of a test to demonstrate mechanical integrity other than those listed in a) and b) above with the written approval of the EPA Region 8 Administrator (Administrator). To obtain approval, the Director shall submit a written request to the Administrator, which shall set forth the proposed test and all technical data supporting its use. The Administrator shall approve the request if it will reliably demonstrate the mechanical integrity of wells for which its use is proposed. Any alternate method approved by the Administrator shall be published in the Federal Register and may be used in all States unless its use is restricted at the time of approval by the Administrator.
- d) In conducting and evaluating the tests enumerated in this section or others to be allowed by the Director, the owner or operator and the Director shall apply methods and standards generally accepted in the industry. When the owner or operator reports the results of mechanical integrity tests to the Director, he shall include a description of the test(s) and the method(s) used. In evaluating the MIT results, the Director shall review monitoring and other test data submitted since the previous evaluation.
- e) The Director may require additional or alternative tests if the results presented by the owner or operator under d) above are not satisfactory to the Director to demonstrate that there is no movement of fluid into or between USDWs resulting from the injection activity.

3. Mechanical Integrity Demonstration Plan

The permittee shall prepare a detailed plan to demonstrate MI to be included in the approved and enforceable Monitoring, Recording and Reporting Plan in Attachment F of the permit. In preparing a plan, which includes MI tests or

demonstration methods allowed by the Director, the permittee shall apply methods and standards generally accepted in the industry for conducting and evaluating the tests (40CFR146.8(e)).

4. Mechanical Integrity Demonstration Frequency

The permittee shall demonstrate MI for each injection well / cavern according to Part III (J)(2) above:

- a) Before solution mining commences;
- b) Once every 5 years after the initial demonstration,
- c) Following any repair or workover of a well involving the cemented casings, prior to placing it back into operation.

5. Prohibition Without Demonstration

The permittee shall not commence injection operation of any new well without:

- a) Prior demonstration of MI, and
- b) Receipt of Director written approval of the MI demonstration.

6. Loss of Mechanical Integrity

If the permittee or the Director determines that a well fails to demonstrate MI the permittee shall:

- a) Cease operation of the well immediately, and
- b) Take steps to prevent losses of brine into USDWs or the Colorado River, and
- c) If the mechanical integrity failure may potentially endanger an USDW and/or the Colorado River, report to the Director verbally within 24 hours and submit a written report within 5 days according to Part III (H)(2) of this permit, and
- d) Within 15 days after loss of mechanical integrity, submit to the Director a schedule indicating what will be done to restore mechanical integrity to the well, or if it will be plugged, and
- e) Within 90 days after loss of MI, restore MI or plug and abandon the well in accordance with a plugging and abandonment plan approved by the Director, and
- f) The permittee may resume operation of the well <u>after</u> demonstration of MI and receiving written approval from the Director.

7. Mechanical Integrity Demonstration Requests

With just cause, the Director may at any time require, by written notice, the permittee to demonstrate MI of a well.

UIC Permit No UTU-19-AP-1C3C2E8 Draft-Final

8. Mechanical Integrity Demonstration Inspections

The permittee shall allow the Director, or his representative, to observe any or all MI demonstrations. The permittee shall notify the Director, in writing, of its intent to demonstrate MI, no less than 30 days prior to the intended demonstration.

9. Additional MIT Requirements

a) Casing Pressure Test

In order to determine the integrity of casing strings set in the well, the operator shall perform a hydrostatic pressure test before drilling out any casing string, before suspending drilling operations, or before completing the well, to the lesser of

- (1) the maximum anticipated pressure to be contained at the surface,
- (2) one psi/ft of the last casing string depth, or
- (3) 70% of the minimum internal yield pressure of any casing subject to the hydrostatic pressure test.

b) Internal Mechanical Integrity Exception

According to 40CFR144.51(q)(3), the Director may allow the owner/operator of a well which lacks internal mechanical integrity (Part III (I) (1) (a) of this permit) to continue or resume injection, if the owner or operator has made a satisfactory demonstration of external mechanical integrity (that is, that there is no movement of fluid into or between USDWs.) Such proposals of satisfactory demonstration shall be reviewed and approved or denied on an individual basis.

J. PLUGGING AND ABANDONMENT REQUIREMENTS (40CFR146.10 and R317-7-10.5)

1. Requirement for Plugging and Abandonment Plan

The permittee shall develop a plugging and abandonment plan (hereafter, the P&A Plan) for the Class III solution mining wells as required by Part II D(15) of this permit. The approved P&A Plan shall become a permit condition of this permit and be incorporated into the permit as Attachment H.

2. Notice of Plugging and Abandonment

The permittee shall notify the Director in writing no later than 45 days before planned conversion or abandonment of the well(s). This notice shall also include:

a) Well Condition Report

The permittee shall provide a report on the current condition of the well in order to update, supplement or complete any information in the existing P&A Plan. This report shall discuss in detail and evaluate:

UIC Permit No UTU-19-AP-1C3C2E8 Draft-Final

- (1) The results of the well's most recent mechanical integrity test,
- (2) The location of any leaks or perforations in the casing,
- (3) The location of any vertical migration of fluids behind the casing, and
- (4) The adequacy of casing cement bonding across the salt formation, as determined from cement bond logs run at the time of well construction or just prior to well abandonment.
- (5) Any supporting data or test results supporting the conclusions of the well condition report shall be attached to the report.

b) Individual Plugging and Abandonment Plan

The permittee shall also submit an individual P&A Plan for each well to be plugged and abandoned. In coordination with the Well Condition Report, this individual P&A Plan shall modify and supersede previous P&A Plans, as necessary, to ensure adequate plugging and abandonment of the well.

The plugging and abandonment of the well shall be subject to prior Director approval of the individual plugging and abandonment plan. The Director reserves the right to grant conditional approval of any individual plugging and abandonment plan to ensure adequate plugging of a well.

3. Emergency Well Conversion or Plugging and Abandonment

Emergency conversion or abandonment of wells is allowed by this permit, conditional upon the following requirements:

- a) The permittee will seek oral approval from the Director for emergency well conversion or abandonment no less than 24 hours prior to the emergency action.
- b) The permittee will subsequently submit a written request for Director approval of emergency well conversion or abandonment, with appropriate justification, within five (5) working days after receiving oral approval.
- c) The Director reserves the right to modify any oral approval for emergency action, subsequent to review of the written request.
- d) Oral or written approval from the Director for emergency well conversion or abandonment will not waive or absolve the permittee from its responsibility to comply with the conditions of this permit, including requirements of the P&A Plan.

4. Plugging and Abandonment

The permittee shall plug and abandon the well(s) consistent with R317-7-10.5, as provided for in the P&A Plan, and any conditions issued by the Director in approval of the individual P&A Plans required by this permit.

UIC Permit No UTU-19-AP-1C3C2E8 Draft_Final

5. <u>Inactive or Temporarily Plugged Wells</u>

a) Inactive Wells

After cessation of operation of a well(s) for two years the permittee shall plug and abandon the well(s), unless the permittee requests and receives a variance from this requirement from the Director prior to the end of the two year cessation period, based on:

- (1) A demonstration that the well will be used in the future; and
- (2) A satisfactory description of actions or procedures that the permittee will take to ensure that the well will not endanger an USDW during the period of temporary abandonment. These actions and procedures shall include compliance with technical requirements applicable to active injection wells unless waived by the Director.
- b) Temporary Plugging of a Well Temporary plugging of a well shall consist of:
 - (1) Submittal of a notice of well conversion.
 - (2) Submittal of a well condition report and an individual plugging plan, for Director approval.
 - (3) Emplacement of a bridge plug below the lowermost leak in the casing, if any, or at a depth required by the P&A Plan, or at a depth as directed by the Director.
 - (4) Emplacement of at least 10 feet of salt saturated Class B cement immediately above the bridge plug. This cement and its emplacement shall meet requirements of the P&A Plan and 40 CFR 146.10.
 - (5) Submittal of an "As-Plugged" Report as required by this permit.
- c) Temporarily plugged or inactive wells may be reactivated at the discretion of the permittee after:
 - (1) Submitting a written notification of intent to reactivate to the Director, and
 - (2) Demonstration of mechanical integrity to the Director, as required by this permit, and
 - (3) Receipt of Director written approval of mechanical integrity demonstration and approval to reactivate the well.

K. FINANCIAL RESPONSIBILITY

(R317-7-9.1(24) and 40CFR144.52)

1. <u>Demonstration of Financial Responsibility</u>

The permittee is required to maintain financial responsibility and resources to close, plug, and abandon all wells and mine shafts referenced in the approved Plugging and Abandonment Plan (Attachment H), not already plugged and

UIC Permit No UTU-19-AP-1C3C2E8 Draft-Final

abandoned at the time of issuance of this permit. Satisfaction of this requirement is demonstrated by the attached Financial Guarantee Bond and the Standby Trust Agreement and their associated schedules and exhibits included in Attachment I of this permit.

2. Renewal of Financial Responsibility

Every five (5) years, the permittee shall demonstrate the adequacy of the financial assurance instrument to close, plug and abandon all wells not permanently plugged and abandoned by the permittee in compliance with the plugging and abandonment requirements of this permit.

3. Insolvency Financial Responsibility

The permittee must submit an alternate demonstration of financial responsibility acceptable to the Director within 60 days after any of the following events occurs:


- a) The institution issuing the trust or financial assurance instrument files for bankruptcy; or
- b) The authority of the trustee institution to act as trustee, or the authority of the institution issuing the financial assurance instrument is suspended or revoked.

L. ADDITIONAL CONDITIONS (40CFR144.52)

The Director shall impose on a case-by-case basis such additional conditions as are necessary to prevent the migration of fluids into underground sources of drinking water.

As of the effective date of this permit or the date the permit was last reviewed, additional permit conditions were not required.


M. ATTACHMENTS




Attachment A

General Location Map of the Cane Creek Mine, Grand County


Comment [CCC1]: Intrepid to submit a pdf of this map for inclusion in the permit.



Attachment B	
Map of the UIC Area of Review including the Class III Solution Mining Injection Wells and the Project Area	Comment [CCC2]: Intrepid to submit a pdf of this map for inclusion in the permit.
	THE POLITICE PETITIC




Attachment C Corrective Action Plan for Artificial Penetrations into Injection Zone within Area of Review (at the time this permit renewal was issued, there were no wells within the Area of Review requiring corrective action)



Attachment D


Injection Well Construction Plan with Injection Well Construction Details

Comment [CCC3]: Intrepid will submit for approval a plan. Once approved it will be included into the permit.




Attachment E Injection Well Operating Plan and Procedures

Comment [CCC4]: Intrepid will submit for approval a plan. Once approved it will be included into the permit.



Attachment F Monitoring, Recording, and Reporting Plan

Comment [CCC5]: Intrepid will submit for approval a plan. Once approved it will be included into the permit.




Attachment G

Contingency Plan for Well Shut-ins or Well Failures


Contingency Plan

In the event of a well failure or a well that is not repairable, the well will be plugged and abandoned in accordance with the previously approved plugging and abandonment plan unique to each well. If a well is shut-in or taken out of service for any appreciable length of time, the well will be physically disconnected from all sources of brine or water and capped at the surface. If a well needs to be shut-in under emergency conditions, the piping system is designed to take the unexpected pressure. All injection brines can be evacuated from the piping to the tailings lake. In the event the extraction pumping system breaks down or is unavailable, injection of brine into the mine is also discontinued.



Attachment H Plugging and Abandonment Plan

Comment [CCC6]: Intrepid will submit for approval a plan. Once approved it will be included into the permit.



Attachment I

Financial Responsibility

The updated Standby Trust Agreement along with the updated Schedule A and the Associated Financial Guarantee Bond are housed in the DEQ's Office of Support Services.

These document shall be updated every five years from the effective date of this permit renewal:

